

# ESD-R-H Toroidal Cores for Round Cables for Low & High Frequency & High Heat Resistance (with case)

### **Overview**

The KEMET ESD-R-H Series solid toroidal cores feature high heat resistance for round cables. KEMET's unique core material enables high performance in low frequency range with the Manganese Zinc (MnZn) solution and in high frequency range with the Nickel Zinc (NiZn) option. A common value is also specifically designed with a cable holding mechanism for round cable in higher heat environment.

EMI cores are part of a family of passive components which address the issues of noise or electromagnetic interference (EMI) in circuits or systems.

# **Applications**

- · Automotive inverters
- Automotive chargers
- Automotive DC/DC converters
- Consumer electronics
- Air conditioners
- · Power conditioners
- Refrigerators
- Washing machines
- Industrial equipment
- · General purpose inverters
- Robots
- · Information and communication devices
- Medical equipment
- · Audio-visual equipment

### **Benefits**

- Proprietary core material for high performnace in low and high frequency range
- Solid construction
- Wider operating temperature range from -40°C to +120°C
- UL94 V-0 flame retardant rated case
- Cable holding mechanism for fixing cables with bands and installation with two M4 screws





### **Part Number System**

ESD-	R-	12	M-H
Series	Shape Type	Core Size Outer Dimension Code (mm)	Core Material
ESD-	Ring	See Table 1 For HR1 type: OD & ID & T codification	H = 10H (Mn-Zn) XH-R1 = HR1 (Mn-Zn) M-H = 5H (Mn-Zn) N-H = 700L (Ni-Zn)

### **Turns and Impedance Characteristics**

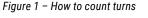
When the desired performance of an EMI core cannot be obtained with a single pass through the core, the impedance characteristics can be changed with multiple turns.

A turn is counted by the number of lead-wire windings which pass through the inner hole of the core. Windings on the outside of the core do not count.

See Figure 1 for examples of one, two, and three turns.

Adding turns will result in higher impedance while also lowering the effective frequency range.

See Figure 2 for an example.



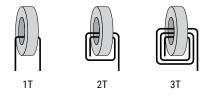
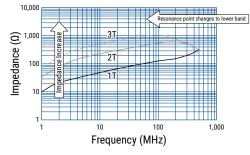


Figure 2 – Relationship between impedance and turn count. (Representative example: ESD-R-16C)



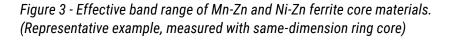


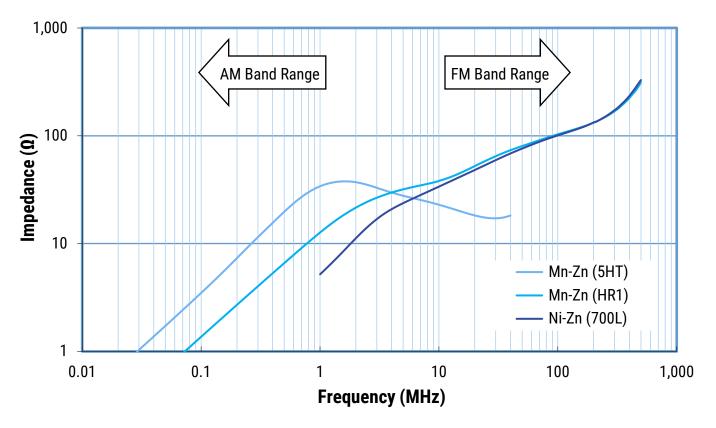
### **Core Material and Effective Frequency Range**

There are three ferrite material options for KEMET EMI Cores: 700L Nickel Zinc (Ni-Zn), HR1 and 5HT Manganese Zinc (Mn-Zn). Each core material has a different resistance and effective frequency range. The MnZn core material has a lower resistance compared to the Ni-Zn; therefore, adequate insulation is required before use.

The 700L Ni-Zn core material is typically effective for frequencies in the MHz band range such as the FM band, while the 5HT Mn-Zn core material is typically effective for the kHz band range such as the AM band. The HR1 Manganese Zinc core material provides excellent performance in the MHz band range and represents a cost effective replacement solution of the traditional Ni-Zn core material in the FM band. See Figure 3.

It is recommended to measure the actual frequency range effectiveness in the target application.







### **Magnetic Permeability of Ferrite Material**

In order to achieve most efficient noise reduction, it is important to select the material according to the target frequency band.

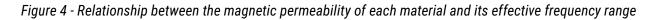
Depending on its magnetic permeability, a particular ferrite material will be effective in a certain frequency band. A schematic representation of the relationship between the magnetic permeability of each material and the corresponding effective band range is shown in Figure 4.

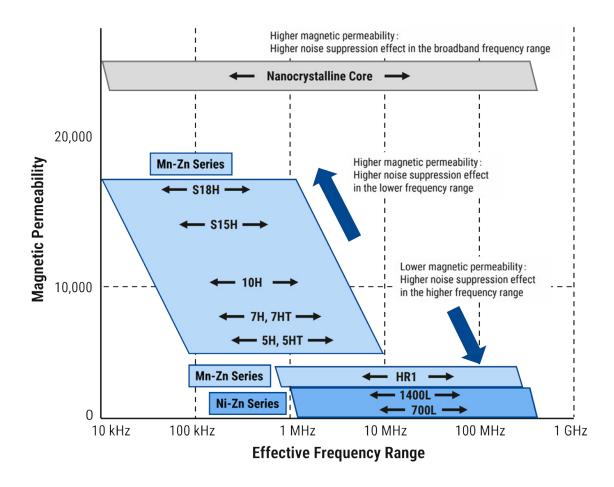
Materials with higher magnetic permeability are effective in the lower frequency range, while those with lower magnetic permeability are effective in the higher frequency range. Thus, Mn-Zn products are mainly used for reducing conduction noise, while Ni-Zn products are commonly used for radiation noise countermeasures.

The effective frequency range varies depending on core shape, size and number of turns.

This frequency dependence of the magnetic permeability as shown in the figure serves for reference purposes only and it should be tested on the actual device to determine its effectiveness.

S18H, S15H, 10H, 7H, 7HT, 5H, 5HT, HR1, 1400L and 700L are KEMET's proprietary ferrite material names. Other materials can also be available on request.





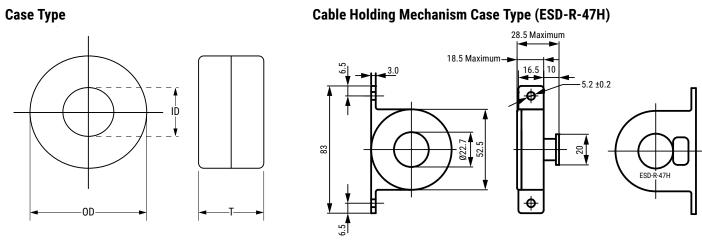


# **Environmental Compliance**

All KEMET EMI cores are RoHS compliant.



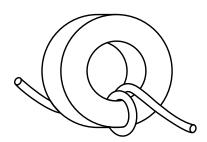
### **Dimensions – Millimeters**



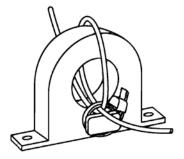
See Table 1 for dimensions

# Installation Example

**Case Type** 



Cable Holding Mechanism Case Type (ESD-R-47H)



# **Performance Characteristics**

Item	Performance Characteristics
Operating temperature	-40°C to +120°C
Frequency range	Low frequency and high frequency
Outer diameter	15 – 61 mm
Inner diameter	5 – 33.2 mm
Thickness	9 – 25 mm
Туре	Case
Case flame resistant rating	UL94 V-0
Material	MnZn 5H, MnZn 10H, MnZn HR1 and NiZn 700L

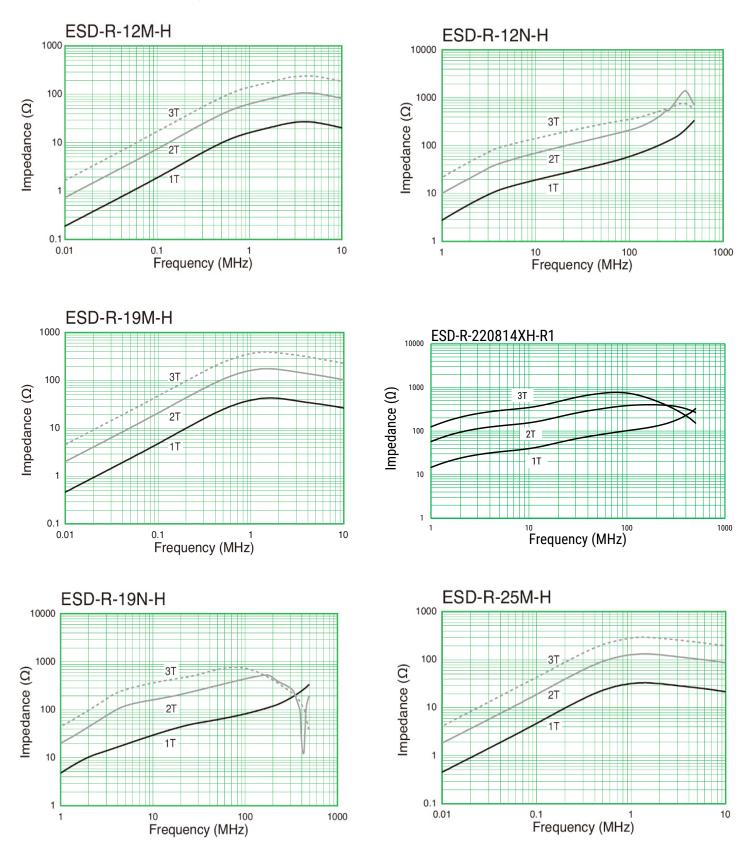
# Table 1 – Ratings & Part Number Reference

Part Number	Dimensions (mm)		Weight	Case	Compatible			Material		
	OD	ID	T Maximum	(g)	Color	Toroid Core (Bare Type)	≤ 10 MHz (AM band range)	≤ 500 MHz (FM band range)	MnZN	NiZn
ESD-R-12M-H	15.0 Maximum	5.0 ±1.0	9.0	2.6	White	-	Х		5H	-
ESD-R-12N-H	15.0 Maximum	5.0 ±1.0	9.0	2.6	Black	ESD-R-12S		Х	-	700L
ESD-R-19M-H	22.0 Maximum	7.7 ±1.0	14.0	11.8	White	ESD-R-19S	Х		5H	-
ESD-R-220814XH-R1	22.0 Maximum	7.7 ±1.0	14.0	11.4	White	ESD-R-19SD		Х	HR1	-
ESD-R-19N-H	22.0 Maximum	7.7 ±1.0	14.0	11.8	Black	ESD-R-19SD		Х	-	700L
ESD-R-25M-H	29.0 Maximum	12.7 ±1.0	16.0	21.8	White	ESD-R-25S	Х		5H	-
ESD-R-291216XH-R1	29.0 Maximum	12.7 ±1.0	16.0	21.4	White	ESD-R-25SD		Х	HR1	-
ESD-R-25N-H	29.0 Maximum	12.7 ±1.0	16.0	21.8	Black	ESD-R-25SD		Х	-	700L
ESD-R-38M-H	42.0 Maximum	16.7 ±1.0	17.0	56.0	White	ESD-R-38D	Х		5H	-
ESD-R-421617XH-R1	42.0 Maximum	16.7 ±1.0	17.0	57.4	White	-		Х	HR1	-
ESD-R-38N-H	42.0 Maximum	16.7 ±1.0	17.0	56.0	Black	-		Х	-	700L
ESD-R-47M-H	51.0 Maximum	24.4 ±1.0	19.0	91.5	White	ESD-R-47S	Х		5H	-
ESD-R-512419XH-R1	51.0 Maximum	24.4 ±1.0	19.0	90.5	White	-		Х	HR1	-
ESD-R-47N-H	51.0 Maximum	24.4 ±1.0	19.0	91.5	Black	-		Х	-	700L
ESD-R-57M-H	61.0 Maximum	33.2 ±1.0	25.0	152.0	White	ESD-R-57S	Х		5H	-
ESD-R-613325XH-R1	61.0 Maximum	33.2 ±1.0	25.0	150.2	White	-		Х	HR1	-
ESD-R-57N-H	61.0 Maximum	33.2 ±1.0	25.0	152.0	Black	-		Х	-	700L
	0									
ESD-R-47H	52.5 ±0.7	22.7 ±0.7	18.5	107.0	White	-	Х		10H	-
Part	OD	ID	т	(g)	Color	Compatible Toroid Core	≤ 10 MHz (AM band range)	≤ 500 MHz (FM band range)	MnZn	NiZn
Number	Dimensions		Weight		(Bare Type)	Frequency Range <sup>1</sup>		Material		

Frequency range is for reference only. Please test with actual device before use.

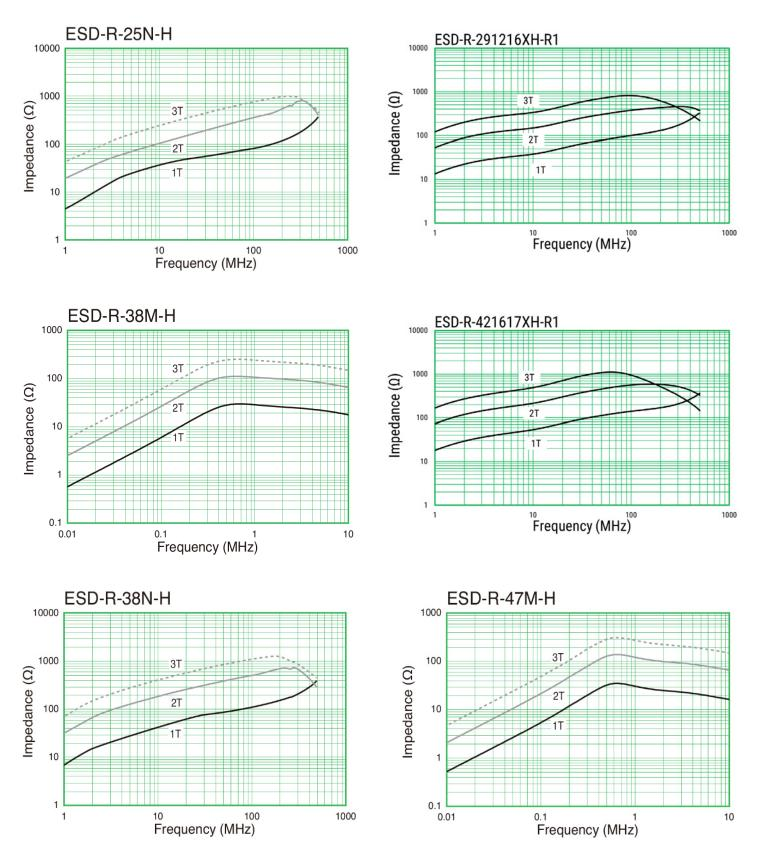


### Impedance vs. Frequency





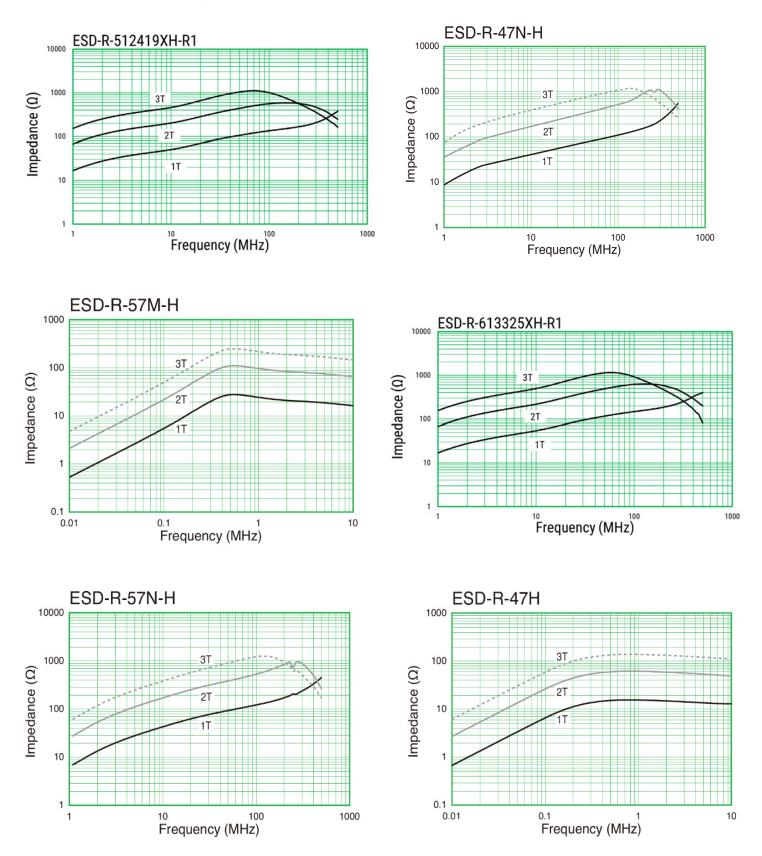
### Impedance vs. Frequency cont.



© KEMET Electronics Corporation • One East Broward Boulevard Fort Lauderdale, FL 33301 USA • 954-766-2800 • www.kemet.com



#### Impedance vs. Frequency cont.



© KEMET Electronics Corporation • One East Broward Boulevard Fort Lauderdale, FL 33301 USA • 954-766-2800 • www.kemet.com



### Packaging

Part Number	Packaging Type	Pieces per Box		
ESD-R-12M-H		2,000		
ESD-R-12N-H		2,000		
ESD-R-19M-H		480		
ESD-R-220814XH-R1				
ESD-R-19N-H				
ESD-R-25M-H				
ESD-R-291216XH-R1		300		
ESD-R-25N-H				
ESD-R-38M-H	Trov			
ESD-R-421617XH-R1	Tray	200		
ESD-R-38N-H				
ESD-R-47M-H				
ESD-R-512419XH-R1		100		
ESD-R-47N-H				
ESD-R-57M-H				
ESD-R-613325XH-R1		60		
ESD-R-57N-H		60		
ESD-R-47H				

# **Handling Precautions**

EMI Cores should be stored in normal working environments. While the EMI Cores themselves are quite robust in other environments, avoid exposure to high temperatures, high humidity, corrosive atmospheres and long term storage for case, snap-on and split types.

KEMET recommends that maximum storage temperature not exceed 40°C and maximum storage humidity not exceed 75% relative humidity. Atmospheres should be free of chlorine, sulfur and alkali bearing compounds. Avoid also storage near strong magnetic fields as this might magnetize the product.

Temperature fluctuations should be minimized to avoid condensation or cracks on the parts. Mechanical shocks can bring to cracks as well.



### **KEMET Electronics Corporation Sales Offices**

For a complete list of our global sales offices, please visit www.kemet.com/sales.

### Disclaimer

YAGEO Corporation and its affiliates do not recommend the use of commercial or automotive grade products for high reliability applications or manned space flight.

All product specifications, statements, information and data (collectively, the "Information") in this datasheet are subject to change. The customer is responsible for checking and verifying the extent to which the Information contained in this publication is applicable to an order at the time the order is placed. All Information given herein is believed to be accurate and reliable, but it is presented without guarantee, warranty, or responsibility of any kind, expressed or implied.

Statements of suitability for certain applications are based on KEMET Electronics Corporation's ("KEMET") knowledge of typical operating conditions for such applications, but are not intended to constitute – and KEMET specifically disclaims – any warranty concerning suitability for a specific customer application or use. The Information is intended for use only by customers who have the requisite experience and capability to determine the correct products for their application. Any technical advice inferred from this Information or otherwise provided by KEMET with reference to the use of KEMET's products is given gratis, and KEMET assumes no obligation or liability for the advice given or results obtained.

Although KEMET designs and manufactures its products to the most stringent quality and safety standards, given the current state of the art, isolated component failures may still occur. Accordingly, customer applications which require a high degree of reliability or safety should employ suitable designs or other safeguards (such as installation of protective circuitry or redundancies) in order to ensure that the failure of an electrical component does not result in a risk of personal injury or property damage.

Although all product-related warnings, cautions and notes must be observed, the customer should not assume that all safety measures are indicated or that other measures may not be required.

When providing KEMET products and technologies contained herein to other countries, the customer must abide by the procedures and provisions stipulated in all applicable export laws and regulations, including without limitation the International Traffic in Arms Regulations (ITAR), the US Export Administration Regulations (EAR) and the Japan Foreign Exchange and Foreign Trade Act.

KEMET is a registered trademark of KEMET Electronics Corporation.